Responsible Investment Update: Q4 2023

Introduction

This update has been prepared by Hymans Robertson LLP for the WPP. This quarterly WPP Responsible Investment (RI) Update sets out recent RI activity and information on the following Sub-Funds: Global Growth; Global Opportunities; UK Opportunities; Emerging Markets; Sustainable Active Equity; Global Credit; Multi-Asset Credit; Absolute-Return Bond; UK Credit.

It should not be released or otherwise disclosed to any third party except with our prior written consent, in which case it should be released in its entirety. We accept no liability to any other party unless we have accepted such liability in writing.

Summary of quarterly RI activity

JGC RI activity

- **UK Stewardship Code**: WPP submitted its third annual Stewardship Code report at the end of October, where we can confirm WPP has retained its signatory status for a third successive year.
- All-Wales Climate Report: was presented to the JGC in December, with a public version for publication to be published by March.
- Stewardship Themes: WPP attended Robeco's annual client panel in November. The themes that WPP put forward Ocean Biodiversity; Responsible Application of Generative Artificial Intelligence both appeared in the short list. We're happy to advise that the ocean theme has been chosen to launch in 2024. Equally, WPP asked that another shortlisted theme Hazardous Chemicals be mentioned as a runner-up, given this is an area of concern WPP had previously flagged within its climate and ESG risk reports, having identified a handful of issuers in the US and emerging markets that present ESG risk here. This theme will also be launched in 2024.
- **Escalation Policy**: WPP has drafted a set of escalation principles, for instances of continued failed engagement, to feed into the review of the WPP Stewardship Policy in 2024.
- Climate & ESG risk reports: presented for the UK Opportunities and Emerging Markets Sub-Funds.

LAPFF alerts

The fourth quarter of 2023 saw one LAPFF alert issued:

• BHP

Securities lending

The Broadridge Proxy Recall service provided by Northern Trust is now live across the Global Growth, Global Opportunities, UK Opportunities and Emerging Market Equity Sub-Funds.

Simon Jones, Partner Rachel Barrack, Senior RI Analyst

For and on behalf of Hymans Robertson LLP

March 2024

Stewardship Summary

Quarter ending 31 December 2023

WPP employs Robeco as its Voting and Engagement Provider, with Robeco voting on resolutions across four of the WPP's Active Equity Sub-Funds (the voting mandate for the Sustainable Active Equity Sub-Fund was launched at the end of the quarter, so will commence from Q1 24, with reporting to start in 2024), while also providing the engagement function with issuers across all active Sub-Funds, as well as the passive mandates.

One voting theme highlighted by Robeco this quarter is around corporate-governance practices in state-owned enterprises (SOEs). The number of such entities within the top-500 global companies has significantly increased over recent decades, but governance issues remain – around the rights of minority shareholders, the ability to hold SOEs to account and how to address recent scandals. Voting is a means by which shareholders can push for improved governance standards in these companies, for example by asking SOEs to adopt and implement the OECD Principles of Corporate Governance around shareholder protections.

A summary of activity is provided below, with voting broken down between Sub-Funds in subsequent pages. It should be noted that some stocks are common across multiple Sub-Funds and hence votes will be reported against each.

Overall voting summary

Breakdown of voting activity					
Number of meetings 134					
Votes cast 1,096					
Meetings with at least one vote against management			52 (39%)		
For Withhold Against Abstain Other	948 13 118 0 17	With management Against Management	t	950 146	

Overall engagement summary

Number of engagement cases by topic		Number of engagement activities by contact type		
Environment	51	Meeting	15	
Social	35	Conference call	116	
Corporate Governance	24	Written correspondence	92	
Voting Related	1	Shareholder resolution	1	
UN SDGs	63	Analysis	88	
Global Controversy	23	Other	1	
Total	197	Total	313	

Emerging Markets Sub-Fund:

Key Metrics as at 31 December 2023

Key characteristics

Fund value	£366.1m
Underlying managers	Artisan, Axiom, Barrow Hanley, Bin Yuan, Numeric, Oaktree

Source: Waystone/Russell

То	p-10 holdings (by AUM)	
1.	TSMC	6. Bank Rakyat Indonesia
2.	Samsung Electronics	7. Alibaba
3.	SK Hynix	8. TSMC ADR
4.	MediaTek	9. PTT Exploration
5.	Tencent	10. Larsen and Toubro

Source: Waystone/Russell

Climate metrics

Figures as at 31 December 2023	Fund	Coverage	Benchmark	Coverage
WACI (tCO ₂ e/\$m sales)	210.2	>93%	326.6	>99%
WACI EVIC (tCO2e/\$EVIC)	123.0	>93%	155.6	>99%
Carbon emissions (tCO2e/£m invested)	269.9	>93%	359.3	>99%
Holdings with exposure to FF reserves	5.8%	Not applicable	7.4%	Not applicable
Approved Science-Based Targets (%)	12.1%	Not applicable	15.2%	Not applicable

Source: MSCI; Hymans Robertson Benchmark: MSCI EM

ESG metrics

Figures as at 31 December 2023	Fund	Coverage	Benchmark	Coverage
Overall ESG score	5.1	>92%	4.9	>99%
E pillar	5.7	>92%	5.7	>99%
S pillar	5.3	>92%	5.1	>99%
G pillar	4.8	>92%	4.6	>99%
UNGC violators	1.7%	>94%	1.2%	>99%

Source: MSCI; Hymans Robertson Benchmark: MSCI EM

Emerging Markets Sub-Fund:

Stewardship Summary Voting Summary (Q4 2023)

Number of meetings			80		
Votes cast			415		
Meetings with at least one vote against management			23 (29%)		
For	342	With management		333	
Withhold	7	Against Management		82	
Against	65				
Abstain	0				
Other	1				

Key votes

Microsoft (US, 7 December 2023)

Robeco voted against the management proposal on executive compensation (so-called 'Say on Pay'), in line with previous years, given concerns around elevated CEO pay.

The management proposal passed with over 93% support (up from last year's >88%)

In line with this, Robeco voted against the re-election of the chair of the remuneration committee.

The management proposal passed with over 97% support (down from last year's >99%)

There were nine shareholder proposals (SHP) at the meeting, with Robeco voting in favour of four of these.

The first SHP was a request for a tax-transparency report. Robeco supported this proposal, particularly given Microsoft's ongoing dispute with the Inland Revenue Service over tax.

There was 21% support for the SHP

Transparency reports were also requested in two further SHPs:

The first requested a report on data operations in areas of significant human-rights concerns, including Saudi Arabia. The company has committed to the 'Trusted Cloud Principles', which require signatories to allow governments to request data through transparent processes that are in keeping with human-rights standards and the rule of law. However, shareholders are concerned that domestic laws in Saudi Arabia are not aligned with this, which may empower Saudi government agencies to gain access to data enabling unchecked state surveillance. Indeed, no human-rights impact assessment had been undertaken prior to the decision to locate the datacentre here. Shareholders therefore requested a report that considers the company's human-rights due diligence, including any mitigating actions and the tracking of outcomes.

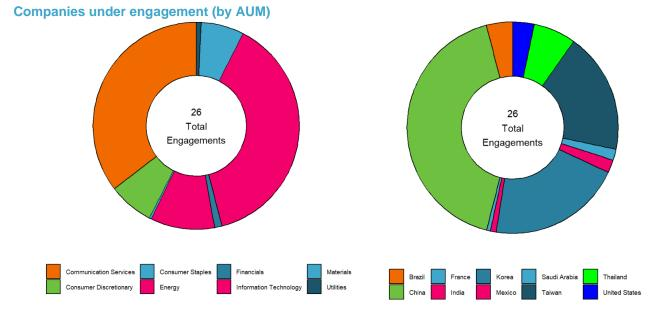
There was 34% support for the SHP

The second requested a report on the risk of facilitating artificial-intelligence-generated misinformation and disinformation.

There was 21% support for the SHP

Engagement Summary (Q4 2023)

Robeco engaged with 24 companies, with assets totalling £98.1 million, 26.8% of the Sub-Fund. Companies within the Sub-Fund may be engaged more than once. For example, PTT Exploration & Production was engaged under both the Net Zero Carbon Emissions and Human Rights Due Diligence.



Source: Robeco, Hymans Robertson

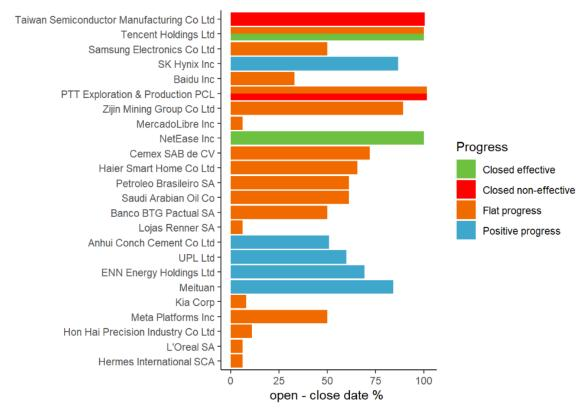
Of the issuers held in the Sub-Fund that are currently under engagement, the vast majority of AUM comes from companies domiciled in China and South Korea. A list of companies by engagement theme is set out below.

Theme	Companies
Acceleration to Paris	Anhui Conch Cement
Corporate Governance in Emerging Markets	ENN Energy, Haier Smart Home
Corporate Governance Standards in Asia	Hynix Semiconductors
Diversity and Inclusion	TSMC
Fashion Transition	Hermes, Lojas Renner, L'Oreal SA, MercadoLibre
Global Controversy Management	UPL Ltd, Zijin Mining Group
Human Rights Due Diligence	Cemex, Hon Hai, PTT Exploration & Production
Labour Practices in a Post Covid-19 World	Meituan
Modern Slavery in Supply Chains	Kia
Net Zero Carbon Emissions	Petroleo Brasileiro, PTT Exploration & Production, Saudi Arabian Oil
SDG Engagement	Banco BTG, Meta, Samsung
Social Impact of Gaming	NetEase, Tencent Holdings
Sound Social Management	Baidu, Tencent Holdings

Source: Robeco, Hymans Robertson

Progress by company

Engagements are typically for a period of three years, although Robeco will close an engagement if the objectives are achieved early or if attempts to engage the company are unsuccessful. The following chart illustrates progress on various engagements as at 31 December 2023, noting that positive progress had been made with five companies over the course of the quarter, with two engagements also closing successfully.



Source: Robeco, Hymans Robertson

Sustainable Active Equity Sub-Fund:

Key Metrics as at 31 December 2023

Key characteristics

Fund value	£1.3bn
Underlying managers	Artemis, Mirova, Neuberger Berman, Sparinvest, Wellington

Source: Waystone/Russell

То	Top-10 holdings (by AUM)			
1.	Microsoft	6. TSMC		
2.	Visa	7. Thermo Fisher		
3.	ASML Holdings	8. Danaher		
4.	Recruit Holdings	9. Adobe		
5.	Mastercard	10. ING Groep		

Source: Waystone/Russell

Climate metrics

Figures as at 31 December 2023	Fund	Coverage	Benchmark	Coverage
WACI (tCO ₂ e/\$m sales)	67.8	>96%	128.7	>99%
WACI EVIC (tCO2e/\$EVIC)	43.1	>96%	54.1	>99%
Carbon emissions (tCO2e/£m invested)	86.4	>96%	109.9	>99%
Holdings with exposure to FF reserves	1.4%	Not applicable	6.8%	Not applicable
Approved Science-Based Targets (%)	51.9%	Not applicable	40.1%	Not applicable

Source: MSCI; Hymans Robertson Benchmark: MSCI ACWI

ESG metrics

Figures as at 31 December 2023	Fund	Coverage	Benchmark	Coverage
Overall ESG score	5.9	>96%	5.5	>99%
E pillar	7.1	>96%	6.6	>99%
S pillar	5.5	>96%	5.1	>99%
G pillar	6.1	>96%	5.6	>99%
UNGC violators	0.0%	>96%	0.5%	>99%

Source: MSCI; Hymans Robertson Benchmark: MSCI ACWI

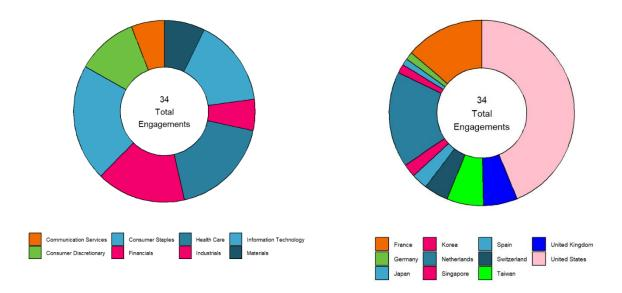
Stewardship Summary Voting Summary (Q4 2023)

To note, voting for this Sub-Fund will commence in the first quarter of 2024.

Engagement Summary (Q4 2023)

Robeco engaged with 32 companies, with assets totalling £335.5 million, 25% of the Sub-Fund.

Companies under engagement (by AUM)



Source: Robeco, Hymans Robertson

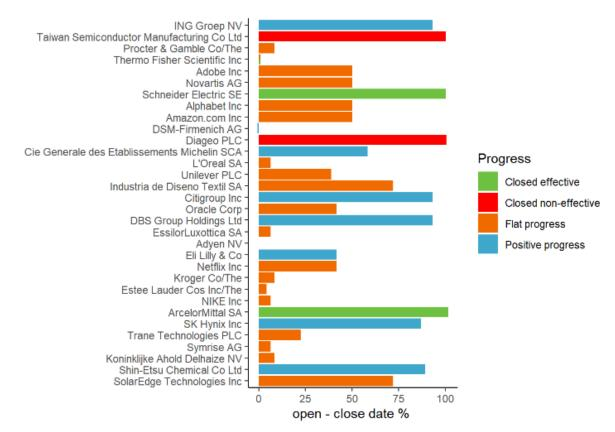
Of the issuers held in the Sub-Fund that are currently under engagement, the vast majority of AUM comes from companies domiciled in the US. A list of companies by engagement theme is set out below.

Theme	Companies
Biodiversity	Cie Generale, Procter and Gamble, Unilever
Climate Transition of Financial Institutions	DBS Group, Citigroup, ING Groep
Corporate Governance Standards in Asia	Hynix Semiconductors
Diversity and Inclusion	Eli Lilly, Oracle, Netflix, TSMC, Thermo Fisher
Fashion Transition	EssilorLuxottica, Estee Lauder, L'Oreal SA, Nike, Symrise
Good Governance	Ayden, DSM-Firmenich, Koninklijke Ahold Delhaize
Human Rights Due Diligence	Industria de Diseno Textil, SolarEdge Technologies
Modern Slavery in Supply Chains	Kroger
Natural Resource Management	Diageo
Nature Action 100	Koninklijke Ahold Delhaize
Net Zero Carbon Emissions	ArcelorMittal
Responsible Executive Renumeration	Schneider Electric
SDG Engagement	Adobe, Alphabet, Amazon, Novartis, Trane Technologies
Tax Transparency	Thermo Fisher

Source: Robeco, Hymans Robertson

Progress by company

Engagements are typically for a period of three years, although Robeco will close an engagement if the objectives are achieved early or if attempts to engage the company are unsuccessful. The following chart illustrates progress on various engagements as at 31 December 2023, noting that positive progress had been made with eight companies over the course of the quarter, with two engagements also closing successfully.



Source: Robeco, Hymans Robertson

Case Study

Responsible Executive Remuneration

Since 2020, Robeco has been engaging with a number of US and European companies on responsible executive remuneration. Part of the objective of the engagement was to review remuneration policies and disclosures, as well as any key performance indicators and incentive structures. While the engagement theme has now come to a close, Robeco will continue to engage issuers on this subject, including by asking companies to incorporate environmental, social and governance (ESG) targets into variable pay.

Under this theme, Robeco engaged with Nike on the sport retailer's decision to implement a 'more flexible' short-term incentive structure, a fall-out of the Covid-19 pandemic. Rather than these incentive structures being based on year-long targets, as had previously been the case, they were instead based on two equally weighted six-month performance periods. Robeco flagged this as opaque, particularly certain adjusted-performance goals. Following the engagement, Nike has since reverted to the year-long targets and Robeco were happy to close the engagement as successful.

Multi-Asset Credit Sub-Fund:

Key Metrics as at 31 December 2023

Key characteristics

Fund value	£716.4m
Underlying managers Barings, BlueBay, ICG, ManGLG, Voya	

Source: Waystone/Russell

Climate metrics			
Figures as at 31 December 2023	Fund	Coverage	
WACI (tCO ₂ e/\$m sales)	320.2	>22%	
WACI EVIC (tCO2e/\$EVIC)	207.0	>19%	
Carbon emissions (tCO2e/£m invested)	517.1	>22%	
Holdings with exposure to FF reserves	2.6%	Not applicable	
Approved Science-Based Targets (%)	4.7%	Not applicable	

Source: MSCI; Hymans Robertson

ESG metrics

Figures as at 31 December 2023	Fund	Coverage
Overall ESG score	5.0	>21%
E pillar	5.9	>21%
S pillar	4.8	>21%
G pillar	5.2	>21%
UNGC violators	3.7%	>23%

Source: MSCI; Hymans Robertson

Please note a low level of coverage for the MAC Sub-Fund, given the nature of the holdings. This may result both in marked fluctuations in metrics from quarter to quarter with the reported metrics while the reported metrics may not be representative of the portfolio as a whole.

The nature of the MAC Sub-Fund means that adopting a single benchmark comparator may not be appropriate. At this time, we have therefore not shown a benchmark.

Multi-Asset Credit Sub-Fund:

Stewardship Summary

Engagement Summary (Q4 2023)

Robeco engaged with one company, with assets totalling £716.7k, 0.1% of the Sub-Fund.

Companies under engagement

Volkswagen (German, consumer discretionary) was engaged under the Human Rights Due Diligence theme. Engagements are typically for a period of three years, although Robeco will close an engagement if the objectives are achieved early or if attempts to engage the company are unsuccessful. Progress on engagement, as at 31 December 2023, has been flat.

Appendix 1: WPP stewardship themes (2023/24)



Focusing on net zero

Organisations, particularly those in materially affected sectors, should be developing and implementing transition plans to ensure that the long-term migration to a low-carbon economy is orderly. Companies should ensure than plans are published, and climate management disclosures are comprehensive and available for investor scrutiny.



Supporting people

An organisation's workforce is one of its most valuable assets, and it is incumbent on the organisation to ensure that its people are properly managed and rewarded. This includes the consideration of people within supply chains, which can often be areas of lower scrutiny.



Delivering sustainable outcomes (governance)

Organisations should be managed with a longer-term horizon so as to ensure that practices become more sustainable. This can ensure that executive remuneration is better linked to longer-term goals, including incorporating ESG criteria.

Appendix 2: issuers under engagement (Q4 2023)

ENVIRONMENT

Biodiversity

Arcadis Archer-Daniels-Midland Co Axfood Bunae Cie Generale des **Etablissements** Michelin Cranswick Kimberley-Clark Leroy Seafood Procter & Gamble Ryohin Keikaku Sappi Signify Unilever VF Corp

Climate Transition of Financial Institutions

Bank of America Barclays BNP Paribas Citigroup DBS Group Holdings HSBC Holdings ICICI Bank ING Groep JPMorgan Chase Sumitomo Mitsui Financial Group

Lifecycle Management of Mining Barrick Gold

Natural Resource

Management Barrick Gold

Ambev Callon Petroleum CF Industries Holdings Diageo OCI PepsiCo Sappi Tronox Holdings

Nature Action 100

Ahold Archer Daniels Midland Sociedad Quimica y Minera

Net Zero Carbon Emissions

Anglo American ArcelorMittal Berkshire Hathaway **BHP** Billiton BlueScope Steel ΒP CEZ Chevron China National **Building Material Co** CRH Ecopetrol Enel Exxon Mobil HeidelbergCement Hyundai Motor Co JFE Holdings LvondellBasell Industries Marathon Petroleum Petroleo Brasileiro Phillips 66 PTT Exploration & Production Repsol Rio Tinto Roval Dutch Shell Saudi Arabian Oil Co Shell Valero Energy Vistra Energy WEC Energy Group

Sound Environmental

Management Alexandria Real Estate Equities

SOCIAL

Diversity and

Inclusion Eli Lilly Netflix Oracle TSMC Thermo Fisher Scientific

Human Rights Due Diligence for Conflict-Affected and High-Risk

Areas Booking Holdings Cemex Fast Retailing Co HeidelbergCement Hon Hai Precision Industry Inditex

International Paper Co IPG Photonics PTT Exploration & Production Sinotruk Hong Kong SolarEdge Technologies Volkswagen Wacker Chemie

Just Transition in Emerging Markets

Ganfeng Lithium Group Impala Platinum Holdings Reliance Industries SK Innovation Tenaga Nasional

Labour Practices in a Post Covid-19 World

Accor Delivery Hero InterContinental Hotels Group Marriott International Meituan Dianping Uber Technologies Walmart

Modern Slavery in Supply Chains

Glencore Kia Motors The Kroger Walmart

Social Impact of

Gaming Activision Blizzard NCSoft Corp NetEase.com Take-Two Interactive Software Tencent Holdings

Sound Social

Management Baidu Post Holdings Tencent Holdings Tesco Weibo Corp

GOVERNANCE

Corporate Governance in Emerging Markets CCR Cosan CPFL Energia ENN Energy Holdings Haier Smart Home

Hyundai Motor Samsung Electronics Woongjin Coway

Corporate Governance Standards in Asia

Hynix Semiconductor Inpex Panasonic Resonac Holdings Rohm Shin-Etsu Chemical

Good Governance

Adyen Ahold Arcadis DSM-Firmenich Heineken Holding Signify Unilever

Responsible Executive Remuneration

Aspen Technology Booking Holdings Henkel Nike Schneider Electric Tesco Walt Disney Wolters Kluwer

VOTING RELATED ENGAGEMENTS

AGM Engagement

2023 Aegon **Agilent Technologies** Airbus **BAWAG Group** BFF Bank Boeing CBRE The Boeing Co **CB** Richard Ellis Group Cheniere Energy Deutsche Bank Hana Financial Group Irish Residential Properties Johnson & Johnson Masco Monex Group Morgan Stanley NextEra Energy Ovintiv Plug Power Prosus Prysmian Semen Indonesia Persero Sendas Distribuidora Sociedad Quimica y Minera de Chile Wells Fargo & Co **Xylem**

SDGs

Fashion Transition

Beiersdorf Brunello Cucinelli Bureau Veritas Cintas Compagnie Financiere Richemont Crocs Deckers Outdoor Eclat Textile EssilorLuxottica Estee Lauder Etsy Hermes International Hugo Boss JD Sports Fashion Kering L'Oreal Levi Strauss L'Occitane International Lojas Renner Lululemon Athletica LVMH Moet Hennessy Louis Vuitton Marimekko Oyj MercadoLibre Moncler Nike Pandora A/S Prada Puma Ross Stores Shiseido Shopify Silgan Holdings Svmrise Watches of Switzerland Zebra Technologies

AbbVie Adobe Alphabet Amazon.com Amgen Apple AutoZone Banco BTG Pactual Bank of Montreal Capital One CBRE Group CCR **Deutsche Boerse** eBay Elanco Animal Health Electronic Arts Elevance Health F5 Networks Grupo Bimbo Hitachi Jeronimo Martins l 'Oreal LvondellBasell Meta Platforms Mr Price Group Nasdaq Neste Oil Novartis OTP Bank **Rio Tinto** Salesforce Salmar Samsung Electronics Sandvik Sony Group STMicroelectronics **TotalEnergies** Trane Technologies Union Pacific

SDG Engagement

United Parcel Service Volvo

Acceleration to Paris

African Rainbow Minerals Anhui Conch Cement Caterpillar Formosa Plastics ITOCHU Marubeni Mitsubishi Mitsui & Co Nippon Steel POSCO SAIC Motor Sumitomo **Toyota Industries** WH Group **Global Controversy** Engagement

During the quarter, 8 companies were under engagement based on potential breaches of the UN Global Compact and/or the OECD Guidelines for Multinational Enterprises.

Palm Oil

MP Evans Group REA Holdings Wilmar International

Appendix 3: metrics definitions

MSCI ESG Research LLC data coverage:

Climate change metrics have broad coverage, with data available on the ACWI Investable Market Index, and selected equity indices and non-listed fixed-income issuers. Coverage represents 19,000+ entities including subsidiaries, with ~12,150 entities directly covered (as at April 2023). For ESG ratings, more than 17,220 issuers are covered, including 10,800 that are directly rated.

To note, the metrics used in this report cover corporate issuers, but do not currently cover sovereign issuers. This means that coverage across the fixed-income funds will be lower than among listed-equity funds. In addition, certain products (for example, securitised products) will not return data from the parent issuer, resulting in reduced coverage. The above may result in much lower coverage for the MAC and ARB Sub-Funds in particular. This may also result in marked fluctuations in data output from quarter to quarter.

Metric	Description/Methodology
ESG Rating	A final ESG Rating. At a company level, this represents the weighted average of individual 'E', 'S' and 'G' pillars. The weight given to each pillar is dictated by MSCI's process, which determines the relevance of each pillar to a given company and sector. At a portfolio level, this is the weighted average of individual company scores by the weight in the portfolio.
Environmental Score	The Environmental Pillar Score, at a company level, represents the weighted average of all Key Issues that fall under the Environment Pillar.
Social Score	The Social Pillar Score, at a company level, represents the weighted average of all Key Issues that fall under the Social Pillar.
Governance Score	The Governance Pillar Score, at a company level, represents the weighted average of all Key Issues that fall under the Governance Pillar.
UNGC Violators	This factor indicates the percentage of the portfolio exposed to companies that violate the United Nations Global Compact principles.
Weighted Average Carbon Intensity (WACI)	A measure of a portfolio's exposure to carbon-intense companies. This is expressed in terms of tons of CO_2 equivalent emitted per million dollars of revenue, weighted by the size of the allocation to each company. This is measured using Scope 1 + Scope 2 emissions.
Weighted Average Carbon Intensity (EVIC)	A measure of a portfolio's exposure to carbon-intense companies. This represents companies' most recently reported or estimated Scope 1 & Scope 2 greenhouse gas emissions, normalised by enterprise value including cash (USD). This ratio facilitates portfolio analysis by allocating emissions across equity and debt.
Total Carbon Emissions	This represents the portfolios estimated Scope 1 + Scope 2 greenhouse gas emissions. This is expressed in terms of thousand tons of CO_2 equivalent emitted by the companies invested in by the portfolio, weighted by the size of the allocation to each company.

Metric	Description/Methodology
% of Portfolio with Ties to Fossil Fuels	The percentage of the portfolio invested in companies with evidence of owning fossil fuel reserves regardless of their industries, including companies that own less than 50% of a reserves field. Fossil reserves are defined as proved and probable reserves for coal or proved reserves for oil and natural gas. Evidence of owning reserves includes companies providing the exact volume of reserves and companies making a statement about their ownership of reserves.
% of Portfolio with SBT Approved Target	The percentage of the portfolio invested in companies with one or more active carbon- emissions-reduction target(s) approved by the Science-Based Targets initiative (SBTi).
Scope 1 emissions	Scope 1 emissions are those from sources owned or controlled by the company, typically direct combustion of fuel as in a furnace or vehicle.
Scope 2 emissions	Scope 2 emissions are those caused by the generation of electricity purchased by the company.

Appendix 4: General Risk Warning and Disclaimer

Risk warning

Please note the value of investments, and income from them, may fall as well as rise. You should not make any assumptions about the future performance of your investments based on information contained in this document. This includes equities, government or corporate bonds, currency, derivatives, property, and other alternative investments, whether held directly or in a pooled or collective investment vehicle. Further, investments in developing or emerging markets may be more volatile and less marketable than in mature markets. Exchange rates may also affect the value of an investment. As a result, an investor may not get back the full amount originally invested. Past performance is not necessarily a guide to future performance.

Disclaimer

Although Hymans Robertson LLP's information providers, including without limitation, MSCI ESG Research LLC and its affiliates (the 'ESG Parties'), obtain information (the 'Information') from sources they consider reliable, none of the ESG Parties warrants or guarantees the originality, accuracy and/or completeness of any data herein and expressly disclaim all express or implied warranties, including those of merchantability and fitness for a particular purpose. The Information may only be used for your internal use, may not be reproduced or redisseminated in any form and may not be used as a basis for, or a component of, any financial instruments or products or indices. Further, none of the Information can in and of itself be used to determine which securities to buy or sell or when to buy or sell them. None of the ESG Parties shall have any liability for any errors or omissions in connection with any data herein, or any liability for any direct, indirect, special, punitive, consequential or any other damages (including lost profits), even if notified of the possibility of such damages.

This report and all of the information contained therein, including data, graphs and charts, are derived from data provided by MSCI ESG Research LLC and its affiliates. We recognise that the data provided is the property of MSCI ESG Research LLC and its affiliates.

This report and all of the information contained therein should not be shared with any third party.